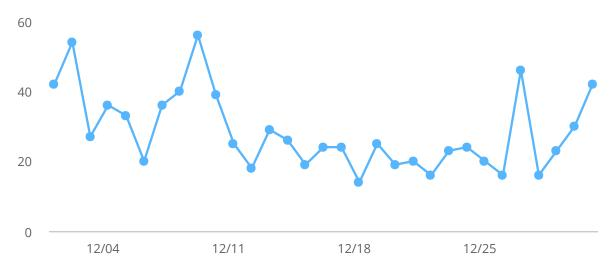


Visitor Numbers

Visitors

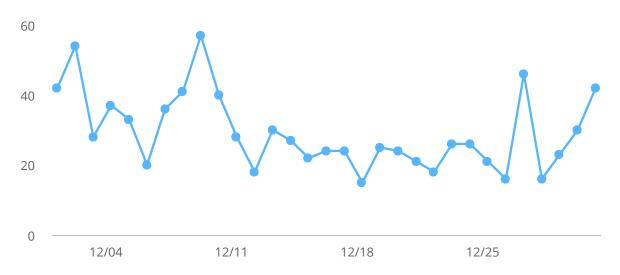


Date	Visitors
12/01/23	42
12/02/23	54
12/03/23	27
12/04/23	36
12/05/23	33
12/06/23	20
12/07/23	36
12/08/23	40
12/09/23	56
12/10/23	39
12/11/23	25
12/12/23	18
12/13/23	29
12/14/23	26
12/15/23	19
12/16/23	24
12/17/23	24
12/18/23	14
12/19/23	25
12/20/23	19
12/21/23	20
12/22/23	16



Date	Visitors
12/23/23	23
12/24/23	24
12/25/23	20
12/26/23	16
12/27/23	46
12/28/23	16
12/29/23	23
12/30/23	30
12/31/23	42
Total	882

Sessions



Date	Sessions
12/01/23	42
12/02/23	54
12/03/23	28
12/04/23	37
12/05/23	33
12/06/23	20
12/07/23	36
12/08/23	41
12/09/23	57
12/10/23	40
12/11/23	28

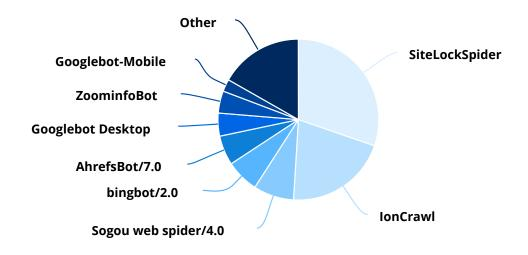




Date Sessions 12/12/23 18 12/13/23 30 12/14/23 27 12/15/23 22 12/16/23 24 12/17/23 24 12/18/23 15 12/19/23 25 24 12/20/23 12/21/23 21 12/22/23 18 12/23/23 26 12/24/23 26 12/25/23 21 12/26/23 16 12/27/23 46 12/28/23 16 12/29/23 23 30 12/30/23 12/31/23 42 **Total** 910



Search Engine Robots



Search Engine Robots	Sessions	Percentage
SiteLockSpider	775	30.30%
IonCrawl	529	20.68%
Sogou web spider/4.0	208	8.13%
bingbot/2.0	170	6.65%
AhrefsBot/7.0	152	5.94%
Googlebot Desktop	118	4.61%
ZoominfoBot	114	4.46%
Googlebot-Mobile	63	2.46%
Googlebot/2.1	54	2.11%
SemrushBot/7~bl	50	1.95%
Dataprovider	28	1.09%
MegaIndex.ru/2.0	26	1.02%
PetalBot mobile	26	1.02%
SeekportBot	26	1.02%
ClaudeBot	17	0.66%
MJ12bot/v1.4.8	17	0.66%
360Spider	16	0.63%
Applebot/0.1	16	0.63%
AwarioBot/1.0	16	0.63%
YandexBot/3.0	16	0.63%
Barkrowler/0.9	15	0.59%
CensysInspect/1.1	14	0.55%
fake Bytespider	13	0.51%



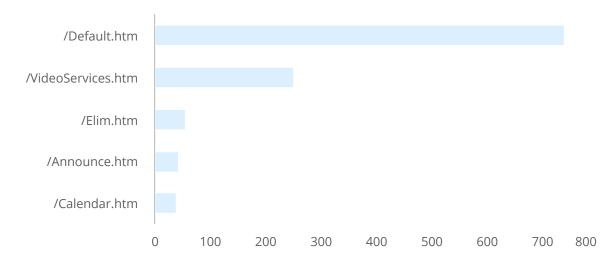
SiteAnalytics Report: 12/01/23 – 12/31/23 **Project:** Other (evpumc.org) **Customer ID:** 7487260

Search Engine Robots	Sessions	Percentage
DuckDuckGo-Favicons-Bot/1.0	12	0.47%
MixrankBot	11	0.43%
ImagesiftBot	10	0.39%
LightspeedSystemsCrawler	10	0.39%
GeedoBot	6	0.23%
Mail.RU_Bot/Robots/2.0	4	0.16%
MojeekBot/0.11	4	0.16%
2ip bot/1.1	3	0.12%
SeznamBot/4.0	3	0.12%
facebookexternalhit/1.1	3	0.12%
BitSightBot/1.0	2	0.08%
DataForSeoBot/1.0	2	0.08%
researchscan.comsys	2	0.08%
Baiduspider/2.0	1	0.04%
Grammarly/1.0	1	0.04%
Mail.RU_Bot/Favicons/2.0	1	0.04%
Pandalytics/1.0	1	0.04%
fake Googlebot	1	0.04%
netEstate NE Crawler	1	0.04%
t3versionsBot/1.0	1	0.04%
Total	2,558	100.00%



Page Analysis

Most Frequently Visited Pages

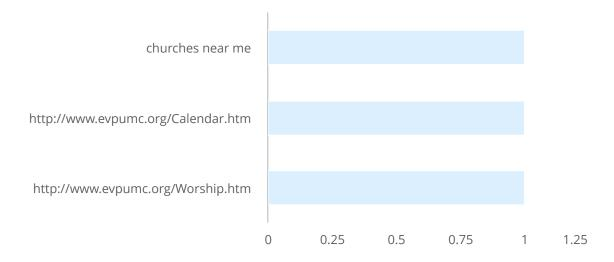


Pages	Sessions	Percentage
/Default.htm	740	51.00%
/VideoServices.htm	252	17.37%
/Elim.htm	56	3.86%
/Announce.htm	43	2.96%
/Calendar.htm	40	2.76%
/NewsLetterIdx.htm	33	2.27%
/Worship.htm	31	2.14%
/Believe.htm	30	2.07%
/web_links.htm	29	2.00%
/M-Statement.htm	28	1.93%
/Offerings.htm	28	1.93%
/Sermons.htm	28	1.93%
/St_Johns.htm	28	1.93%
/Stats.htm	27	1.86%
/Video.htm	26	1.79%
/Elim-HISTORY.htm	6	0.41%
/Elim_M-Statement.htm	6	0.41%
/CalendarOld.htm	5	0.34%
/St_Johns-HISTORY.htm	5	0.34%
/missions.htm	5	0.34%
/StJohns_M-Statement.htm	3	0.21%
/Bulletins.htm	1	0.07%



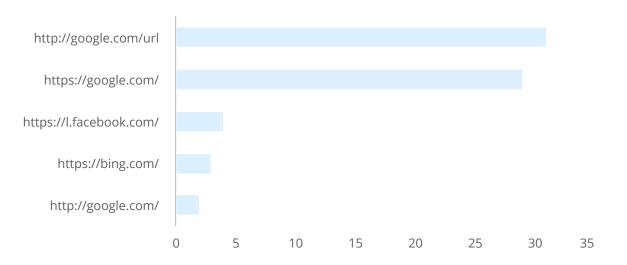
Pages	Sessions	Percentage
/test.htm	1	0.07%
Total	1,451	100.00%

Keywords



Keywords	Sessions
churches near me	1
http://www.evpumc.org/Calendar.htm	1
http://www.evpumc.org/Worship.htm	1

Referring Pages



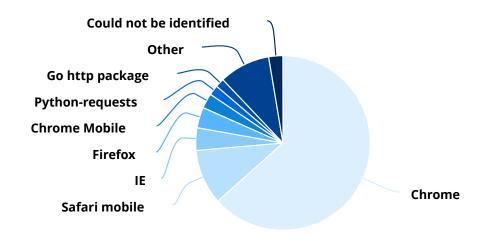
Pages	Sessions
http://google.com/url	31
https://google.com/	29



Pages	Sessions
https://l.facebook.com/	4
https://bing.com/	3
http://google.com/	2
https://google.com/url	2
https://jba.church	2
https://google.com	1
https://google.de/	1
https://kickfire.com	1
https://umc.org/	1

Browsers & Systems

Browsers



Browsers	Sessions	Percentage
Chrome	577	63.41%
Safari mobile	93	10.22%
IE	38	4.18%
Firefox	35	3.85%
Chrome Mobile	25	2.75%
Python-requests	17	1.87%
Go http package	15	1.65%
Microsoft Edge	15	1.65%
Safari	15	1.65%
Opera	9	0.99%
Android HttpURLConnection	6	0.66%

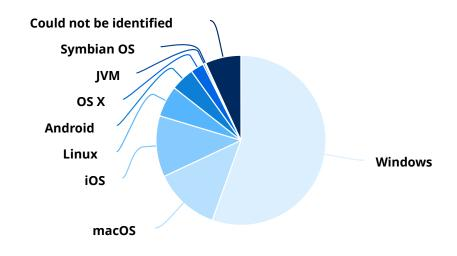




Sessions Percentage **Browsers** Android browser 6 0.66% Facebook App 4 0.44% Apache-HttpClient 3 0.33% Mobile Samsung Browser 3 0.33% 2 Baidu Search App 0.22% Firefox for iOS 2 0.22% 2 0.22% Google App Microsoft Teams 2 0.22% Nokia Web Browser 2 0.22% Vivaldi 2 0.22% 2 Yandex.Browser mobile 0.22% axios 2 0.22% 360 browser 1 0.11% Firefox (Minefield) 1 0.11% 1 0.11% Lynx Mozilla 1 0.11% Silk 1 0.11% WinHTTP 0.11% 1 1 **ZGrab** 0.11% aiohttp 1 0.11% 1 cURL 0.11% Could not be identified 24 2.64% Total 910 100.00%



Operating Systems



Operating Systems	Sessions	Percentage
Windows	505	55.49%
macOS	114	12.53%
iOS	106	11.65%
Linux	54	5.93%
Android	41	4.51%
OS X	23	2.53%
JVM	3	0.33%
Symbian OS	2	0.22%
Could not be identified	62	6.81%
Total	910	100.00%

Visitor Locations

Countries

Countries	Sessions	Percentage
United States	424	46.59%
Russia	165	18.13%
China	86	9.45%
Turkey	76	8.35%
Singapore	23	2.53%
Germany	21	2.31%
France	18	1.98%
United Kingdom	14	1.54%
Belgium	12	1.32%



Canada 10 1.10% India 9 0.99% Netherlands 7 0.77% Sweden 7 0.77% Switzerland 6 0.66% Hungary 4 0.44% Albania 2 0.22% Ireland 2 0.22% Ireland 2 0.22% Austria 1 0.11% Bangladesh 1 0.11% Bulgaria 1 0.11% Georgia 1 0.11% Greece 1 0.11% Hong Kong SAR China 1 0.11% Honduras 1 0.11% Israel 1 0.11% South Korea 1 0.11% Moldova 1 0.11% Seychelles 1 0.11% Ukraine 1 0.11% Vietnam 1 0.11% Could not be identified 8 0.88% Total 910 100.00%	Countries	Sessions	Percentage
Netherlands 7 0.77% Sweden 7 0.77% Switzerland 6 0.66% Hungary 4 0.44% Albania 2 0.22% Czechia 2 0.22% Ireland 2 0.22% Austria 1 0.11% Bangladesh 1 0.11% Bulgaria 1 0.11% Georgia 1 0.11% Greece 1 0.11% Hong Kong SAR China 1 0.11% Honduras 1 0.11% Israel 1 0.11% Israel 1 0.11% South Korea 1 0.11% Moldova 1 0.11% Seychelles 1 0.11% Ukraine 1 0.11% Vietnam 1 0.11% Could not be identified 8 0.88%	Canada	10	1.10%
Sweden 7 0.77% Switzerland 6 0.66% Hungary 4 0.44% Albania 2 0.22% Czechia 2 0.22% Ireland 2 0.22% Austria 1 0.11% Bangladesh 1 0.11% Bulgaria 1 0.11% Georgia 1 0.11% Greece 1 0.11% Hong Kong SAR China 1 0.11% Israel 1 0.11% Israel 1 0.11% South Korea 1 0.11% Moldova 1 0.11% Seychelles 1 0.11% Ukraine 1 0.11% Vietnam 1 0.11% Could not be identified 8 0.88%	India	9	0.99%
Switzerland 6 0.66% Hungary 4 0.44% Albania 2 0.22% Czechia 2 0.22% Ireland 2 0.22% Austria 1 0.11% Bangladesh 1 0.11% Bulgaria 1 0.11% Georgia 1 0.11% Greece 1 0.11% Hong Kong SAR China 1 0.11% Honduras 1 0.11% Israel 1 0.11% Israel 1 0.11% South Korea 1 0.11% Moldova 1 0.11% Seychelles 1 0.11% Ukraine 1 0.11% Vietnam 1 0.11% Could not be identified 8 0.88%	Netherlands	7	0.77%
Hungary 4 0.44% Albania 2 0.22% Czechia 2 0.22% Ireland 2 0.22% Austria 1 0.11% Bangladesh 1 0.11% Bulgaria 1 0.11% Georgia 1 0.11% Hong Kong SAR China 1 0.11% Honduras 1 0.11% Israel 1 0.11% Israel 1 0.11% Moldova 1 0.11% Seychelles 1 0.11% Ukraine 1 0.11% Vietnam 1 0.11% Could not be identified 8 0.88%	Sweden	7	0.77%
Albania 2 0.22% Czechia 2 0.22% Ireland 2 0.22% Austria 1 0.11% Bangladesh 1 0.11% Bulgaria 1 0.11% Georgia 1 0.11% Greece 1 0.11% Hong Kong SAR China 1 0.11% Honduras 1 0.11% Israel 1 0.11% Israel 1 0.11% Moldova 1 0.11% Seychelles 1 0.11% Ukraine 1 0.11% Vietnam 1 0.11% Could not be identified 8 0.88%	Switzerland	6	0.66%
Czechia 2 0.22% Ireland 2 0.22% Austria 1 0.11% Bangladesh 1 0.11% Bulgaria 1 0.11% Georgia 1 0.11% Greece 1 0.11% Hong Kong SAR China 1 0.11% Honduras 1 0.11% Israel 1 0.11% Italy 1 0.11% South Korea 1 0.11% Moldova 1 0.11% Seychelles 1 0.11% Ukraine 1 0.11% Vietnam 1 0.11% Could not be identified 8 0.88%	Hungary	4	0.44%
Ireland 2 0.22% Austria 1 0.11% Bangladesh 1 0.11% Bulgaria 1 0.11% Georgia 1 0.11% Greece 1 0.11% Hong Kong SAR China 1 0.11% Honduras 1 0.11% Israel 1 0.11% Italy 1 0.11% South Korea 1 0.11% Moldova 1 0.11% Seychelles 1 0.11% Ukraine 1 0.11% Vietnam 1 0.11% Could not be identified 8 0.88%	Albania	2	0.22%
Austria 1 0.11% Bangladesh 1 0.11% Bulgaria 1 0.11% Georgia 1 0.11% Greece 1 0.11% Hong Kong SAR China 1 0.11% Honduras 1 0.11% Israel 1 0.11% Italy 1 0.11% South Korea 1 0.11% Moldova 1 0.11% Seychelles 1 0.11% Ukraine 1 0.11% Vietnam 1 0.11% Could not be identified 8 0.88%	Czechia	2	0.22%
Bangladesh 1 0.11% Bulgaria 1 0.11% Georgia 1 0.11% Greece 1 0.11% Hong Kong SAR China 1 0.11% Honduras 1 0.11% Israel 1 0.11% Italy 1 0.11% South Korea 1 0.11% Moldova 1 0.11% Seychelles 1 0.11% Ukraine 1 0.11% Vietnam 1 0.11% Could not be identified 8 0.88%	Ireland	2	0.22%
Bulgaria 1 0.11% Georgia 1 0.11% Greece 1 0.11% Hong Kong SAR China 1 0.11% Honduras 1 0.11% Israel 1 0.11% Italy 1 0.11% South Korea 1 0.11% Moldova 1 0.11% Seychelles 1 0.11% Ukraine 1 0.11% Vietnam 1 0.11% Could not be identified 8 0.88%	Austria	1	0.11%
Georgia 1 0.11% Greece 1 0.11% Hong Kong SAR China 1 0.11% Honduras 1 0.11% Israel 1 0.11% Italy 1 0.11% South Korea 1 0.11% Moldova 1 0.11% Seychelles 1 0.11% Ukraine 1 0.11% Vietnam 1 0.11% Could not be identified 8 0.88%	Bangladesh	1	0.11%
Greece 1 0.11% Hong Kong SAR China 1 0.11% Honduras 1 0.11% Israel 1 0.11% Italy 1 0.11% South Korea 1 0.11% Moldova 1 0.11% Seychelles 1 0.11% Ukraine 1 0.11% Vietnam 1 0.11% Could not be identified 8 0.88%	Bulgaria	1	0.11%
Hong Kong SAR China 1 0.11% Honduras 1 0.11% Israel 1 0.11% Italy 1 0.11% South Korea 1 0.11% Moldova 1 0.11% Seychelles 1 0.11% Ukraine 1 0.11% Vietnam 1 0.11% Could not be identified 8 0.88%	Georgia	1	0.11%
Honduras 1 0.11% Israel 1 0.11% Italy 1 0.11% South Korea 1 0.11% Moldova 1 0.11% Seychelles 1 0.11% Ukraine 1 0.11% Vietnam 1 0.11% Could not be identified 8 0.88%	Greece	1	0.11%
Israel 1 0.11% Italy 1 0.11% South Korea 1 0.11% Moldova 1 0.11% Seychelles 1 0.11% Ukraine 1 0.11% Vietnam 1 0.11% Could not be identified 8 0.88%	Hong Kong SAR China	1	0.11%
Italy 1 0.11% South Korea 1 0.11% Moldova 1 0.11% Seychelles 1 0.11% Ukraine 1 0.11% Vietnam 1 0.11% Could not be identified 8 0.88%	Honduras	1	0.11%
South Korea 1 0.11% Moldova 1 0.11% Seychelles 1 0.11% Ukraine 1 0.11% Vietnam 1 0.11% Could not be identified 8 0.88%	Israel	1	0.11%
Moldova 1 0.11% Seychelles 1 0.11% Ukraine 1 0.11% Vietnam 1 0.11% Could not be identified 8 0.88%	Italy	1	0.11%
Seychelles 1 0.11% Ukraine 1 0.11% Vietnam 1 0.11% Could not be identified 8 0.88%	South Korea	1	0.11%
Ukraine 1 0.11% Vietnam 1 0.11% Could not be identified 8 0.88%	Moldova	1	0.11%
Vietnam10.11%Could not be identified80.88%	Seychelles	1	0.11%
Could not be identified 8 0.88%	Ukraine	1	0.11%
	Vietnam	1	0.11%
Total 910 100.00%	Could not be identified	8	0.88%
	Total	910	100.00%

Continents

Continents	Sessions	Percentage
North America	435	47.80%
Europe	266	29.23%
Asia	200	21.98%
Africa	1	0.11%
Could not be identified	8	0.88%
Total	910	100.00%



SiteAnalytics Report: 12/01/23 – 12/31/23

Project: Other (evpumc.org) Customer ID: 7487260

Information about the evaluations

Visitors

This evaluation shows how many visitors accessed your website. Visitors are uniquely identified on the basis of the IP address and the browser ID. If a visitor goes to your website more than once a day, only one visitor is counted.

Sessions

This evaluation shows the number of sessions. A session starts when a visitor accesses your website and ends when he or she leaves it. A session ends automatically after 30 minutes without activity. If a visitor goes to your website more than once a day, multiple sessions are counted.

Search Engine Robots

This evaluation shows which search engine robots have accessed the pages of your website. Search engine robots automatically search the content of websites in order to keep search engine entries up to date.

Most Frequently Visited Pages

This evaluation shows which pages of your website were visited most often.

Keywords

This evaluations shows the keywords with which your website was most commonly found in search engines.

Referring Pages

This evaluation shows the websites from which visitors were transferred to your website.

Browsers

This evaluation shows which browsers visitors used to access your website. This way, you know which browsers to optimize your website for, for example.

Operating Systems

This evaluation shows which operating systems visitors used to access your website. This way, you know which operating systems are most popular with your visitors, for example, and you can optimize your website for these operating systems.



SiteAnalytics Report: 12/01/23 – 12/31/23

Project: Other (evpumc.org) **Customer ID:** 7487260

Countries

This evaluation shows the countries from which visitors accessed your website.

Continents

This evaluation shows the continents from which visitors accessed your website.